

DESCRIPTIONS

Oversized Attic Access Door allows access into ceilings when over-sized or double door applications are required. The double leaf design allows objects to clear which may interfere with door openings.

## **FEATURES**

Fire-Rated

- Self-Closing by Gravity
- Ceiling Installation • Custom Sizing

## SPECIFICATIONS

MODEL: BFRD

DOOR: 18 gauge Steel

FRAME: 16 gauge Steel

SIZE: Min: 36 inches by 60 inches Max: 48 inches by 60 inches

INSTALLATION: Wall

FLANGE: Flush Continuous Piano

HINGE: Concealed Continuous Piano

FINISH: White Powder Coat

WARRANTY: 1 year

**OPTIONS:** Flanges, Latches, Materials, Gaskets, Anchors

**CERTIFICATION:** 

Warnock-Hersey listed for 2 hours (Standard) Warnock-Hersey listed for 3 hours (With T options)

For a complete list of options visit www.BestAccessDoors.ca



To view Pricing and Additional Product Info.



SKU: BAC-BFRD **FIRE-RATED OVERSIZED ATTIC ACCESS DOOR** 



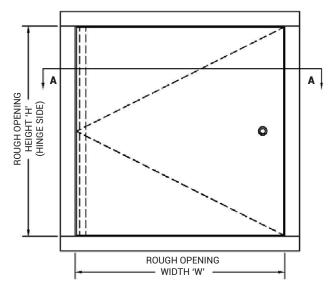
## **DIMENSIONS AND APPEARANCE**

>> CLICK TO VIEW ADDITIONAL DETAILS AND PRICING <<

ORDER GUIDE:						
BASE	WIDTH	Х	LENGTH	OPTIONS		
BFRD						
	30	TANDARD SIZES (in.) 36 X 60 40 X 60 48 X 60		C - Ceiling Application D - Double Door M - Mortise Lock (1-1/8") Prep S - Stainless Steel, Type 304 T - 3-Hour Rated W - Wall Application		

Rough opening is door size. Additional sizes available, call for more information.

For Detailed Specifications See Submittal Sheet





FRD wall and ceiling fire-rated panels are manufactured under the factory inspection service of Intertek (Warnock Hersey) and have a label reading: "Listed access frame and insulated fire door assembly 2 hour fire rating. Vertical and Horizontal Installation.

Temperature rise maximum 139°C/ 250°F at 30 minutes, 250°C/450°F at 60 minutes.

**Custom Sizes Available - Fast!** 

## PROJECT DATA

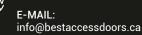
PROJECT NAME :	QTY	w	Н	OPTIONS		
ARCHITECT :						
DEALER :						
CONTRACTOR :						
LOCATION :		SPECIAL INSTRUCTIONS :				
DATE :						
		SUBMITTAL APPROVAL : (signature or stamp)				





385 WILSON STREET EAST, **SUITE 302** ANCASTER, ON, L9G 2C1 CANADA

WEBSITE: www.BestAccessDoors.ca 





**SUBMITTAL** 



385 WILSON STREET EAST, SUITE 302 ANCASTER, ON, L9G 2C1 CANADA

WEBSITE: www.BestAccessDoors.ca E-MAIL: info@bestaccessdoors.ca

# BAC-BFRD UPWARD OPENING ACCESS DOOR

	STANDARD SIZES single leaf construction for walls & ceilings					
QTY	Rough Opening Size WxH		QTY of Latches	Weight	Weight	
	Metric (mm)	Inches	or Locks	in KGs.	in lbs.	
	610 x <b>1219</b>	24 x <b>48</b>	2	24.94	55.00	
	762 x <b>762</b>	30 x <b>30</b>	1	19.50	43.00	
	762 x <b>914</b>	30 x <b>36</b>	2	23.13	51.00	
	762 x <b>1219</b>	30 x <b>48</b>	2	29.93	66.00	
	813 x <b>813</b>	32 x <b>32</b>	2	22.22	49.00	
	914 x <b>914</b>	36 x <b>36</b>	2	27.21	60.00	

#### single leaf construction for walls only.

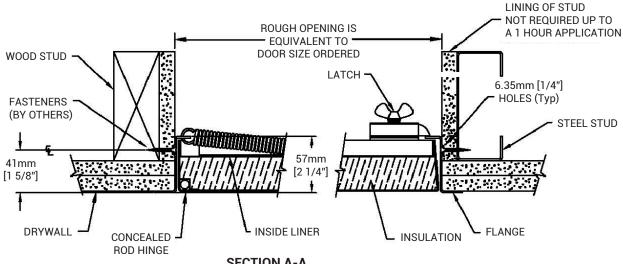
QTY	Rough Opening	g Size WxH	QTY of Latches	Weight	Weight
	Metric (mm) Inches		or Locks	in KGs.	in Ibs.
	914 x <b>1219</b>	36 x <b>48</b>	2	34.92	77.00
	914 x <b>1524</b>	36 x <b>60</b>	2	43.99	97.00
	1016 x <b>1016</b>	40 x <b>40</b>	2	32.65	72.00
	1016 x <b>1219</b>	40 x <b>48</b>	2	38.10	84.00
	1016 x <b>1524</b>	40 x <b>60</b>	2	47.62	105.00
	1219 x <b>1219</b>	48 x <b>48</b>	2	44.45	98.00
	1219 x <b>1524</b>	48 x <b>60</b>	2	55.33	122.00

NET OPENING = WIDTH MINUS 77mm [3"] HEIGHT MINUS 39mm [1 1/2"]

\* BOLD VALUES ARE HINGE SIDE

NOTES: MATERIAL	- SATIN FINISH GAI VANIZED
	(GALVANNEALED) STEEL.
PANEL	- 1.31mm (18 ga.].
LINER	- 0.85mm (22 ga.)
FRAME	- 1.61mm (16 ga.) UP TO 762mm x
	1219mm (30" x 48"). LARGER SIZES:
	1.99mm (14ga.)
FLANGE	- 22mm (7/8") EXTERIOR FLANGE UP TO
	AND INCLUDING 914mm x 914mm
	(36" x 36"). LARGER SIZES: 32mm (1 1/4").
HINGE	- CONTINUOUS ROD HINGE. PIANO HINGE
	STANDARD ON PANELS EXCEEDING
	1219mm (48") IN A WALL POSITION.
LATCH	- 1/4" ALLEN KEY, WITH INTERIOR RELEASE
INSULATION	- 38mm (1 1/2") HIGH TEMPERATURE
FINISH	- RUST INHIBITIVE PRIME COAT
	(OFF-WHITE).
OPTIONS:	* - DENOTES ADDITIONAL COST.
* 🔳 - OPTIO	NAL MATERIAL - 304 STAINLESS STEEL WITH
NO. 4	POLISHED FINISH ON THE EXTERIOR SURFACE
	INUOUS PIANO HINGE.
	NRY ANCHORS ATTACHED.
- ALLEN	N KEY D KNURLED KNOB.
	LOCKING HANDLE.
1.1.(0)	

- 1 1/8" MORTISE PREP ONLY. \*
- 1 1/8" MORTISE PREP COMPLETE WITH MORTISE CYLINDER.



**SECTION A-A**